





SODA SANAYİİ A.Ş.

Investor Relations Presentation Q2 2014



Content



1. Executive Summary

- Şişecam Group Overview
- Chemicals Business Line in Şişecam

2. Soda Sanayii A.Ş.

- Overview
 - Summary
 - Presence in the Global Soda and Chromium Chemicals Industry
 - History & Development
 - Vision & Strategy
 - Competitive Advantages
 - Corporate Structure
 - Financial Highlights

Operating Profile

- Industry Dynamics
- Global Soda Ash Players and Capacities
- Operating Territory & Soda Ash Capacities
- Product Portfolio
- Production & Sales
- Major Investments
- Technology and Environment







I.ŞİŞECAM GROUP OVERVIEW





EXECUTIVE SUMMARY



- Şişecam is a conglomerate in Turkey...
- Founded by İşbank in 1935.
- Operational in : Flat glass , Glass Packaging, Glassware and Chemicals.
- Present in 13 countries: Turkey, Russia, Bulgaria, Egypt, Georgia, Bosnia Herzegovina,
 Romania, Ukraine, Italy, Germany, Slovakia, Hungary and India with exports to 150 countries.
- Annual production of 3.6 million tons of Glass and 1,98 million tons of Soda Ash.
- Mcap of US\$ 2,2 billion (August 2014), 28% of its shares are listed on BIST (SISE.IS) and 72% held by İşbank.
- Annual Sales exceeding US\$ 3 billion.
- Alliances with global players.









History



2013'S ONWARDS
TO BE AMONG THE TOP
3 PRODUCERS GLOBALLY

2000's .. GLOBAL VISION

- * Regional leadership achieved
- * Higher market share regionally

1990's..
INVESTMENT
RESTRUCTURING

- * Reaching world-class volumes
- * Efficient Management Structure
- * Investments abroad

1960 - 1990 STRONG GROWTH

- * Expansion of product range
- * State-of-the-art technologies, institutional R&D
- * "The World is our Market"

1935 - 1960 ESTABLISHMENT AND SINGLE PLANT STAGE

- * Glassware and container production at Paşabahçe
- * Modest Growth

Mission, Vision and Strategy



MISSION

Şişecam is a company that respects people and nature with its high quality and value added products.

VISION

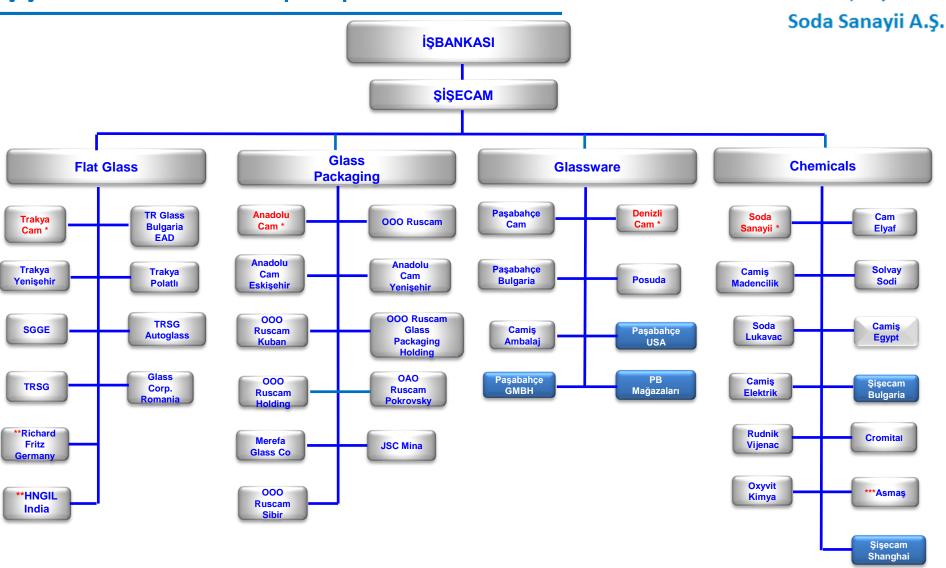
To become the leader of its habitat covering the neighborhood countries in its activity fields.

STRATEGY

Rapid profitable growth through both inorganic&organic expansion with a wide array of product portfolio.

Şişecam Overview - Group Corporate Structure





Sisecam has four main lines of business and side activities that primarily support the core operations. Vertical integration guarantees stringent quality control.

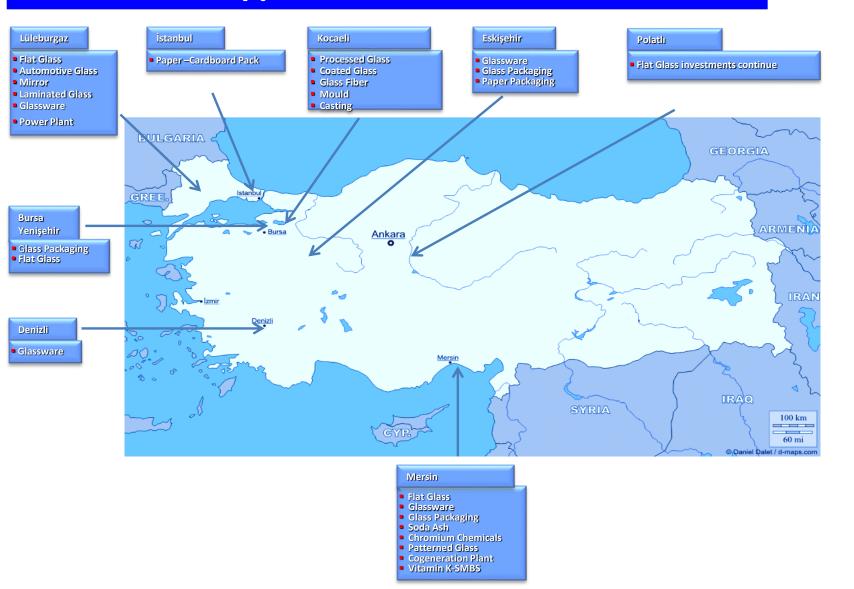
Others; trading, investment, logistics and other companies.



Şişecam Overview - Operating Territory



ŞİŞECAM PLANTS IN TURKEY



Operating Territory - International





Şişecam Credit Ratings



Rating/Outlook

	April 2013	May 2014
MOODY's	Ba1/Stable	Affirmed
S&P	BB+/Stable	Affirmed

Financial Highlights



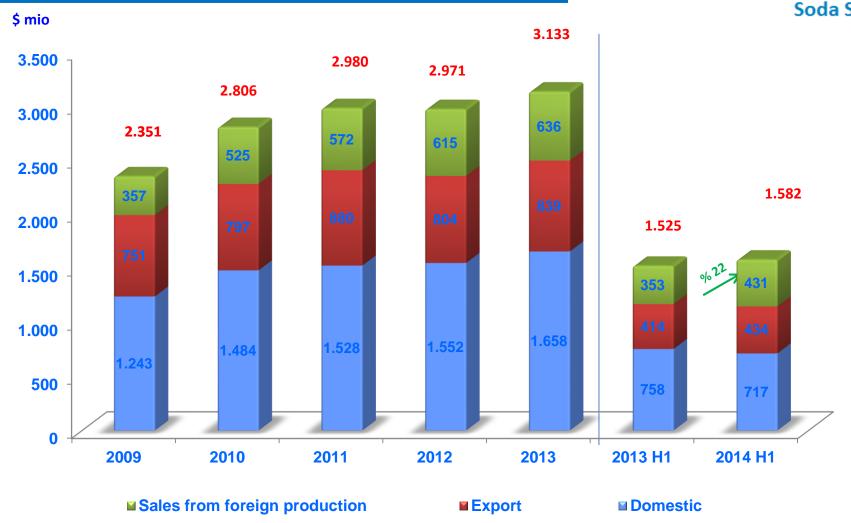
Key Indicators

ŞİŞECAM	100	P. Su	A STATE OF THE STATE OF THE STATE OF THE STATE OF THE STATE OF THE STATE OF THE STATE OF THE STATE OF THE STATE OF THE STATE OF THE STATE OF THE STATE OF THE STATE OF THE STATE OF THE STATE OF THE STATE OF THE STATE OF THE STATE OF THE STATE OF THE STATE OF THE STATE OF THE STATE OF THE STATE OF THE STATE OF THE STATE OF THE STATE OF THE STATE OF THE STATE OF THE STATE OF THE STATE OF THE STATE OF THE STATE OF THE STATE OF THE STATE OF THE STATE OF THE STATE OF THE STATE OF THE STATE OF THE STATE OF THE STATE OF THE STATE OF THE STATE OF THE STATE OF THE STATE OF THE STATE OF THE STATE OF THE STATE OF THE STATE OF THE STATE OF THE STATE OF THE STATE OF THE STATE OF THE STATE OF THE STATE OF THE STATE OF THE STATE OF THE STATE OF THE STATE OF THE STATE OF THE STATE OF THE STATE OF THE STATE OF THE STATE OF THE STATE OF THE STATE OF THE STATE OF THE STATE OF THE STATE OF THE STATE OF THE STATE OF THE STATE OF THE STATE OF THE STATE OF THE STATE OF THE STATE OF THE STATE OF THE STATE OF THE STATE OF THE STATE OF THE STATE OF THE STATE OF THE STATE OF THE STATE OF THE STATE OF THE STATE OF THE STATE OF THE STATE OF THE STATE OF THE STATE OF THE STATE OF THE STATE OF THE STATE OF THE STATE OF THE STATE OF THE STATE OF THE STATE OF THE STATE OF THE STATE OF THE STATE OF THE STATE OF THE STATE OF THE STATE OF THE STATE OF THE STATE OF THE STATE OF THE STATE OF THE STATE OF THE STATE OF THE STATE OF THE STATE OF THE STATE OF THE STATE OF THE STATE OF THE STATE OF THE STATE OF THE STATE OF THE STATE OF THE STATE OF THE STATE OF THE STATE OF THE STATE OF THE STATE OF THE STATE OF THE STATE OF THE STATE OF THE STATE OF THE STATE OF THE STATE OF THE STATE OF THE STATE OF THE STATE OF THE STATE OF THE STATE OF THE STATE OF THE STATE OF THE STATE OF THE STATE OF THE STATE OF THE STATE OF THE STATE OF THE STATE OF THE STATE OF THE STATE OF THE STATE OF THE STATE OF THE STATE OF THE STATE OF THE STATE OF THE STATE OF THE STATE OF THE STATE OF THE STATE OF THE STATE OF THE STATE OF THE STATE OF THE STATE OF THE STATE OF THE STA	Por File	100	The Title	A STA
\$mn	<u>2009</u>	<u>2010</u>	<u>2011</u>	<u>2012</u>	<u>2013</u>	2013 H1	2014 H1
Net Sales	2.357	2.806	2.980	2.971	3.133	1.525	1.582
EBITDA	446	678	758	539	643	251	335
Net Fin. Debt	606	254	315	543	7 65	746	*907
Current Ratio	2,48	3,07	2,79	1,81	2,55	2,31	2,36
Liabilities/Assets	0,45	0,38	0,38	0,36	0,42	0,42	0,42
Shareholder's Equity	2.465	2.682	2.729	3.148	3.105	3.160	3.209
Gross Margin (%)	21,2	31,2	35,6	25,6	28,3	24,6	28,0
EBITDA (%)	21,4	24,2	25,4	18,5	20,5	16,5	21,2
Net Income	72	27 5	378	185	23 9	88	135
Net Income Margin(%)	3,1	9,8	12,7	6,2	7,6	5,7	8,5

^{*}The Net Debt increase is mainly due to heavy CAPEX period held in period 2013-2014.

Sales

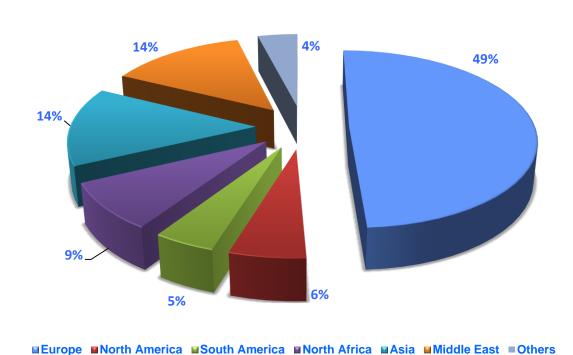




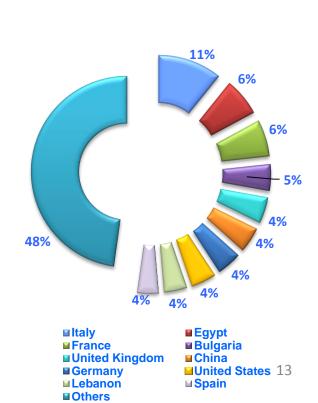
Sales- Export Breakdown



Consolidated Export Breakdown as of 2014 H1

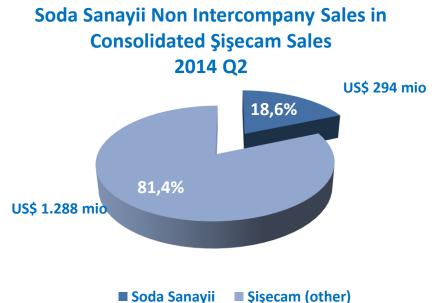


- Exports of \$434 million in 2014 H1.
- Eurozone still accounting around half of exports.
- Top 10 countries constitute %52 as of 2014 H1.

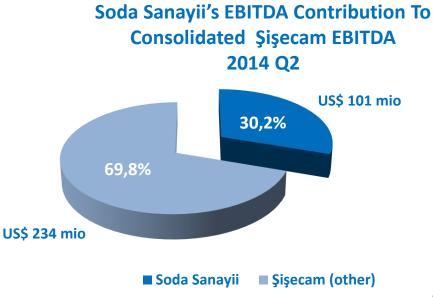


Executive Summary - Chemicals Business Line in Şişecam





Chemicals Business account for % 21,3 of consolidated Şişecam sales. Within chemicals segment Soda Sanayii A.Ş. is the flagship company with %19 share in the total sales of Şişecam.











SODA SANAYİİ A.Ş. Overview

Summary



- Soda Sanayii engaged in production of soda ash, chromium compounds and derivatives
 is one of the flagship companies of Şişecam.
- It is the **4**th largest soda ash producer in Europe and **10**th globally. Soda Sanayii is the biggest Sodium Dichromate and Basic Chromium Sulphate producer in the world.
- 90% owned by Şişecam and group companies, 10% listed at BIST (ticker symbol SODA)
 with a current market cap of US\$ 861 million (as of August 19th, 2014)
- An aggregate soda ash production capacity of 2.07 million tons per annum in Turkey,
 Bosnia Herzegovina and Bulgaria .



Presence in Global Soda Ash and Chromium Chemicals Market



Annual Sales	Distribution	(%)*
--------------	--------------	------

	Turkey	Export
Soda Ash**	37	63
Chromium Chemicals***	18	82

Global Ranking

	Europe	World		
Soda Ash	4	10		
Chromium				
Chemicals***	1	1		

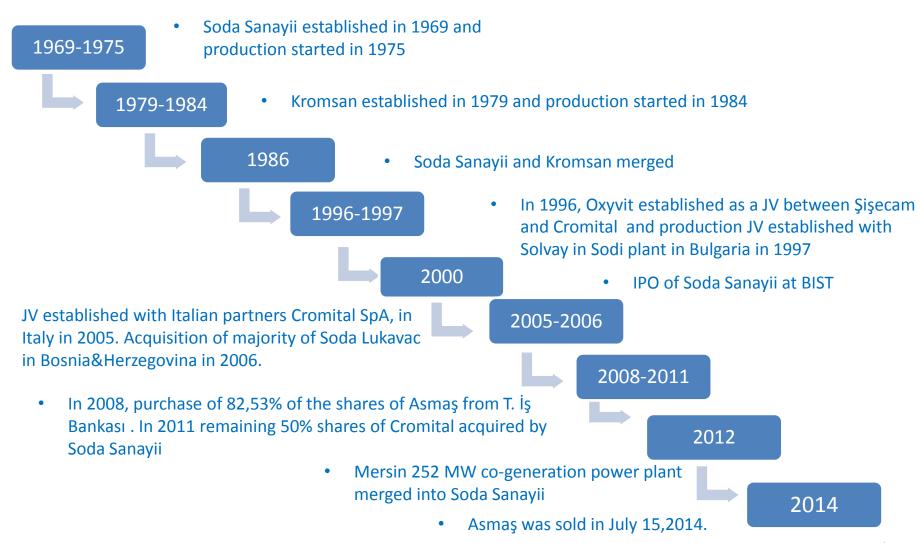
(*) As of June 2014

(**) Including inter-company sales

(***) BCS

History and Development







VISION:

Soda Sanayii is a major soda ash supplier, aiming to strengthen its position in global soda ash market and leading chromium chemicals supplier, targeting strong leadership in its all activities in global chromium chemicals market.

- Sustainable and profitable growth
- Strengthening our position among the leading players

- **STRATEGIES**: Geographical expansion
 Utilization of synergies from acquisitions and strategic partnerships
 - Supporting profitability with continuous cost reduction
 - Improving the product portfolio with value added products
 - Partnership approach and reliable solution provider for customers

Competitive Advantages

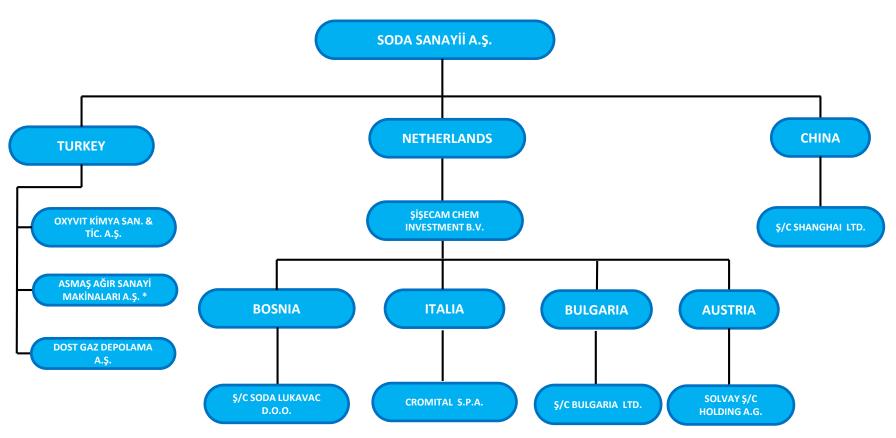


- Strong technological know-how
- Financial strength
- Market generation experience in developing markets
- Wide distribution channels
- Consistent high quality products and services
- Experienced and qualified technical teams
- Own raw material supply for Soda Ash production
- Environmentally friendly processes and high HSE performances.

Soda Sanayii will continue to be one of the most reliable global suppliers.

Corporate Structure of Soda Sanayii





Soda Sanayii's Financial Highlights



Soda Sanayii Consolidated Financial Highlights									
\$mn	<u>2007</u>	<u>2008</u>	<u>2009</u>	<u>2010</u>	<u>2011</u>	<u>2012</u>	<u>2013</u>	2013 Q2	2014 Q2
Net Sales	351	499	403	440	522	660	738	371	371
EBITDA	42	83	75	91	139	125	171	74	101
Net Financial Debt	78	132	75	27	-0,3	4	44	54	-18
Current Ratio	1,54	1,54	1,54	2,08	1,96	1,75	2,78	2,27	3,44
Liabilities/Assets	0,34	0,43	0,41	0,35	0,35	0,29	0,31	0,32	0,27
Gross Margin (%)	14	20,1	23,2	23,2	28,7	20,5	20,5	19,8	27,0
EBITDA (%)	12,1	16,6	18,6	20,7	26,6	18,9	23,2	19,9	27,2





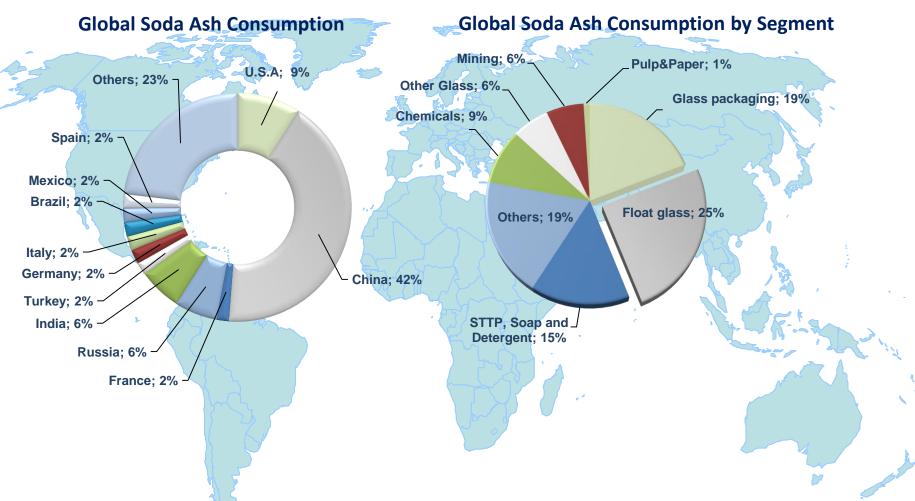




SODA SANAYİİ A.Ş. Operating Profile

Global Soda Ash Industry Dynamics

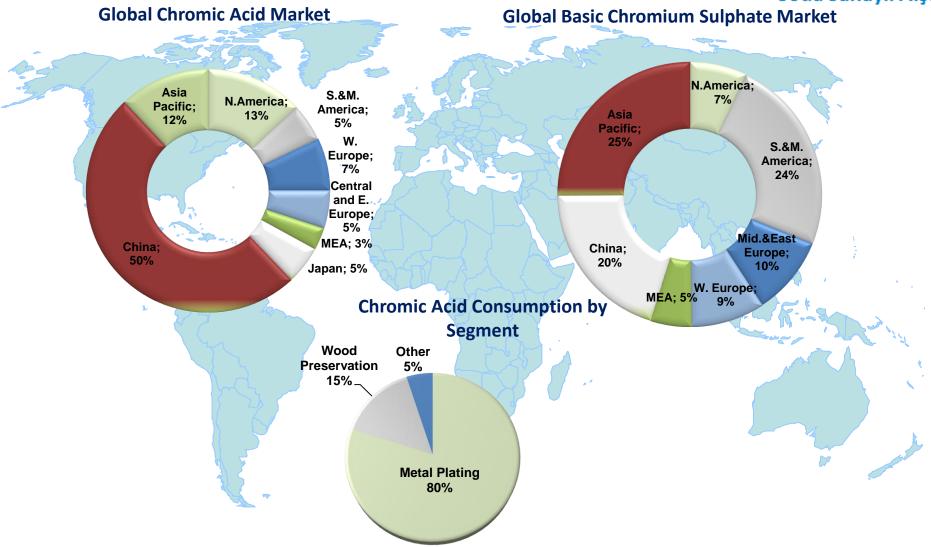




- Annual soda ash production is 55 million tons and apprx. 42% is consumed by China.
- China is the largest soda ash producer.

Global Chromium Chemicals Industry Dynamics

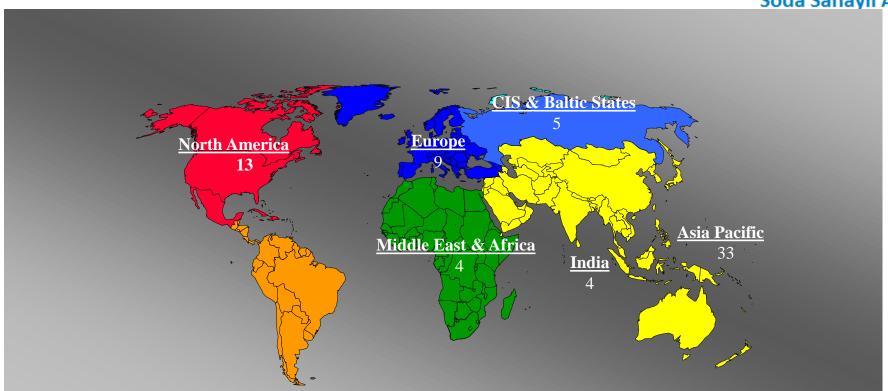




- 100% of Basic Chromium Sulfate production is consumed by leather industry.
- 80 % of Chromic Acid production is consumed by metal plating industry.

Global Soda Ash Players and Capacities (Million Tons)

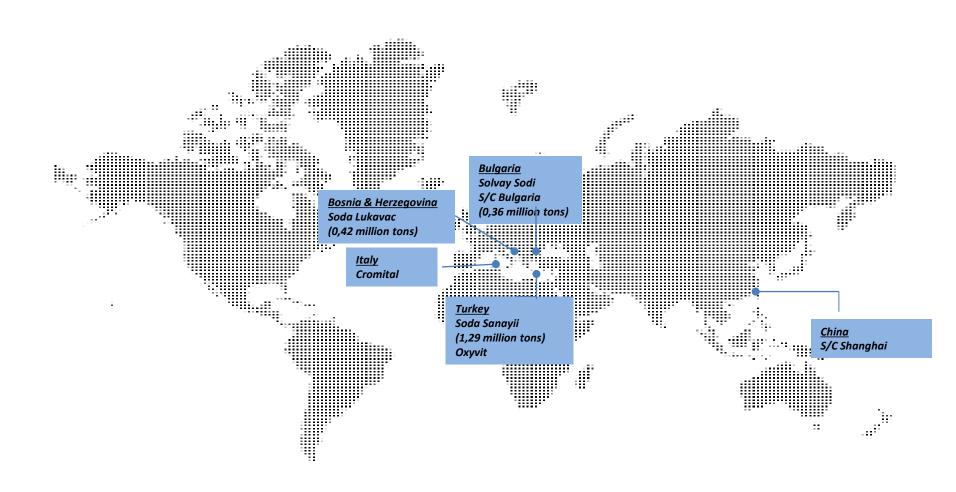




World Soda Ash demand is growing at an average annual rate of almost 4% per year.

Operating Territory & Soda Ash Capacities





Soda Sanayii Products



Soda Ash:

- Dense Soda Ash
- Light Soda Ash
- Sodium Bicarbonate





Chromium and Derivatives:

- Sodium Bichromate
- **Basic Chromium Sulphate**
- Sodium Sulphate
- **Chromic Acid**
- Chrome III Products



Raw material for:

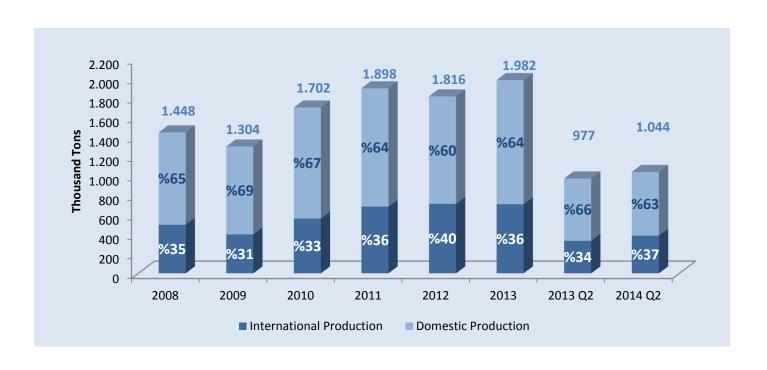
- Glass
- **Detergents**
- Chemicals
- Food
- Feedstock
- Textile

Raw material for:

- Leather
- **Wood Preservation**
- **Metal Plating**
- Paper
- **Chemical Industries**

Soda Sanayii - Soda Production



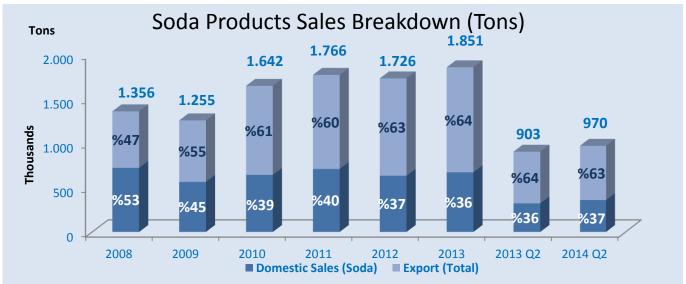


- With the partnerships established in Bulgaria and Bosnia, contribution of non-domestic production has increased. In 2014 Q2, 37% of the total soda ash production was realized outside Turkey.
- Total soda production has increased approx. %7 in 2014 Q2 as compared to 2013 Q2.

Soda Sanayii A.Ş. - Sales





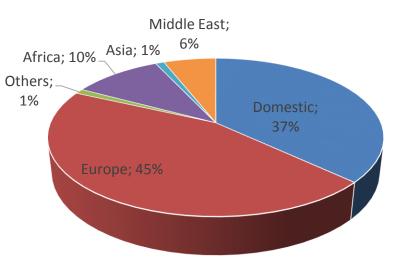


In 2013, sales were made in 75 countries throughout the world.

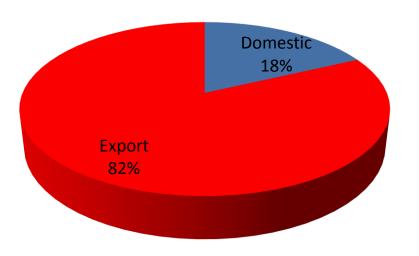
Soda Sanayii Sales (cont'd)



Soda Sales by Geography



Chromium (BCS) Sales by Geography



Major Investments



- 70 ktpa soda ash capacity expansion project in SSL plant has been completed. The production capacity for refined sodium bicarbonate was also increased according to the market demand.
- 30 ktpa soda ash capacity expansion Kalsiner project has started in Mersin Soda Plant.
- New steam turbine installation for energy saving has been completed and energy efficiency was increased in Mersin Soda Plant.

Technology and Environment



- Soda Sanayii is committed to managing all its activities, so as to provide a high level of protection to the environment and to the health and safety of its employees, customers and neighbors.
- Soda Sanayii applies the best available technology to utilize all kinds of sources optimally and complies with legal requirements and supports the principles of the global chemical industry's Responsible Care programme.



Contact Details



Soda Sanayii A.Ş.

İş Kuleleri, Kule – 3 34330 4.Levent – İstanbul Turkey

Tel: (+90) 212 350 50 50 Fax: (+90) 212 350 58 60 www.sodakrom.com

Burhan Ergene

Chief Executive Chemicals

bergene@sisecam.com

Tel: (+90) 212 350 35 50 Fax: (+90) 212 350 45 50

Cihan Sırmatel

Finance Director

csirmatel@sisecam.com

Tel: (+90) 212 350 35 92 Fax: (+90) 212 350 45 92



